Hexham & District Motor Club



MTC 1 -STC 2 C.A.R.

MTC 1 @ 042 522½ Go via the following spot heights **ONLY**

269 196 229 222 212 187 263 STC 2 @ 030 549%

RC1 What colour road are you on when you first cross grid line 06?

RC2 How many times do you use a white road in this section?

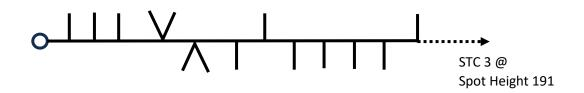
RC3 How many times do you use the A68 in this section?

Hexham & District Motor Club



STC 2 - STC 3

C.R.O. (Until final junction)

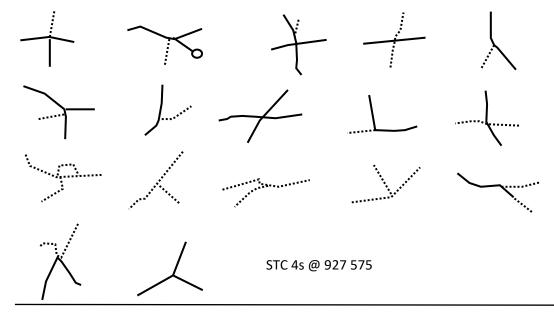


RC4 List all the spot heights you travel through including the spot height at STC 3 (Do not include Triangulation Pillars)

Hexham & District Motor Club



STC 3 - STC 4s C.A.R.



RC5 How many times do you go stright on at a X roads?

RC6 What colour road are you on when you drive through Devils Water?

Hexham & District Motor Club



STC 4s - STC 5 (Approach from the SSE) C.R.O.

Avoid the following grid references

923 578 921 600 939 581%

906½ 590 926 605 936 593½ STC 5 @ 959 614

RC7 How many gradients of 14% to 20% do you use in this section?

Hexham & District Motor Club



STC 5 - NTC 6 C.R.O.

Take the shortest route to NTC 6 @ the only junction in GS 97 61

Hexham & District Motor Club



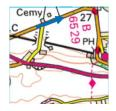
NTC 6 - STC 7s

C.R.O.

Go via the entire length of each blue arrow on the following map extracts













STC 7s @ 037½ 637

RC8 How many gradients of 14% to 20% do you use in this section?

RC9 When you travelled over the railway line, was it using a bridge or a level crossing?

RC10 List the spot heights you pass through on this section?

Hexham & District Motor Club



STC 7s - MTC 8

C.R.O.

Take the shortest route to MTC 8 @ Waterloo in GS 0373

You must also obey the four the rules detailed below

- 1) Use no more than 400m of B-Road
- 2) Only pass through spot heights that are odd numbers
- 3) Use the longest possible route in GS 03 64
- 4) Do not cross grid line 03
- RC11 What is the first letter you pass through?
- RC12 How many green dots do you pass through?